


Olam Group Limited

Strengthening connections for a sustainable future

Investor Presentation, April 2024





This presentation and announcement entitled "Forging a bold future" may contain statements regarding the business of Olam Group Limited and its subsidiaries ("the Group") that are of a forward-looking nature and are therefore based on management's assumptions about future developments.

Such forward looking statements are intended to be identified by words such as 'believe', 'estimate', 'intend', 'may', 'will', 'expect', and 'project', and similar expressions as they relate to the Group. Forward-looking statements involve certain risks and uncertainties because they relate to future events. Actual results may vary materially from those targeted, expected or projected due to several factors.

Potential risks and uncertainties includes such factors as general economic conditions, foreign exchange fluctuations, interest rate changes, commodity price fluctuations and regulatory developments. Such factors that may affect Olam Group's future financial results are detailed in our circulars, information memorandums, information contained in this presentation, or discussed in the news releases and in the Management Discussion and Analysis section of the Company's and the Group's results report and filings on SGXNET. The reader and/or listener is cautioned to not unduly rely on these forward-looking statements. We do not undertake any duty to publish any update or revision of any forward-looking statements.

Shareholders are advised to exercise caution in trading their Shares as there is no certainty or assurance as at the date of this presentation that the proposed IPO of ofi and Olam Agri and concurrent demerger will proceed, as they are subject to, inter alia, approval by regulators and future market conditions. Shareholders are advised to read this presentation and any further announcements by the Company carefully. Shareholders should consult their stockbrokers, solicitors or other professional advisors if they have any doubts about the action they should take.

All statements other than statements of historical facts included in this presentation are or may be forward-looking statements. Forward-looking statements include but are not limited to those using words such as "seek", "expect", "anticipate", "estimate", "believe", "intend", "project", "plan", "strategy", "forecast" and similar expressions or future or conditional verbs such as "will", "would", "should", "could", "may" and "might". These statements reflect the Company's current expectations, beliefs, hopes, intentions or strategies regarding the future and assumptions in light of currently available information. Such forward-looking statements are not guarantees of future performance or events and involve known and unknown risks and uncertainties. Accordingly, actual results may differ materially from those described in such forward-looking statements. Shareholders and investors of the Company should not place undue reliance on such forward-looking statements, and the Company does not undertake any obligation to update publicly or revise any forward-looking statements.

These materials are not for publication or distribution, directly or indirectly, in or into the United States (including its territories and possessions, any state of the United States and the District of Columbia). These materials are not an offer of securities for sale into the United States, the United Kingdom, European Economic Area, Canada, Australia or Japan. The securities referred to herein have not been and will not be registered under the U.S. Securities Act of 1933, as amended (the "U.S. Securities Act"), and may not be offered or sold in the United States or to, or for the account or benefit of, U.S. persons (as such term is defined in Regulation S under the U.S. Securities Act), except pursuant to a registration statement or an applicable exemption from registration under the U.S. Securities Act. No public offering of securities is being made in the United States.

Group overview



We are a leading food and agri-business supplying food, ingredients, feed and fibre to over 22,000 customers worldwide.



Field and farming experts growing crops, such as almonds in Australia and USA, and coffee plantations in Laos and Zambia.

Our scale gives us global market insights, shared learnings and efficiencies.



Connecting customers to their source of supply via our direct and indirect global network of farmers.

On the ground presence all year round executing procurement, traceability, warehousing, logistics and paperless trading.



Transforming raw materials into bespoke ingredients across our 85 Tier 1 facilities.

Focused on safety, fairness, quality, efficiency and the environment.



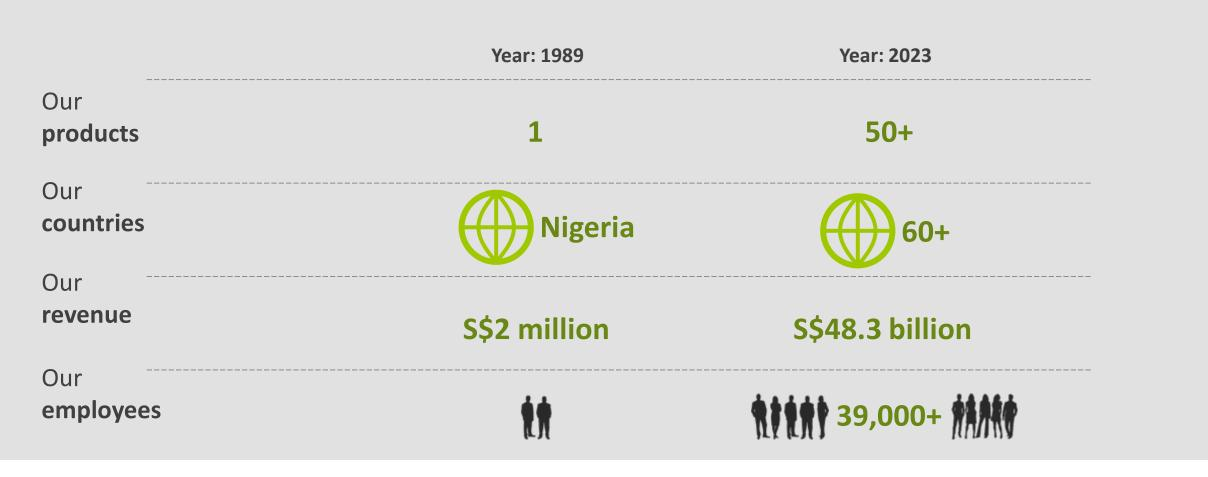
We are innovators

Offering added value solutions through our innovation centres and supply chain.

Experts in product innovation, customisation, digital apps and co-manufacturing.

Over 33 years of growth






Note: Number of employees refers to number of employees in the primary workforce

Our aspiration





To re-imagine global agriculture and food systems.



To be the most differentiated and valuable global food and agri-business by 2040.

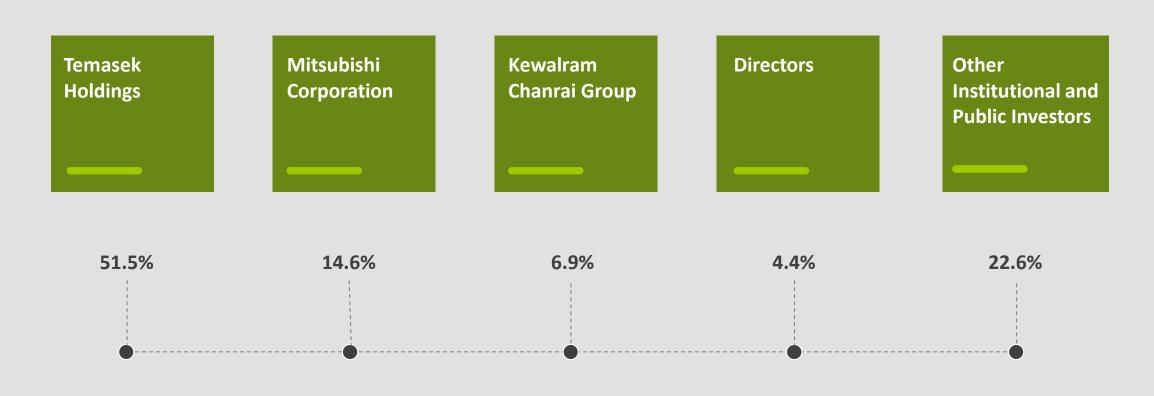


To maximise long-term intrinsic value for our continuing shareholders.

Our shareholders



First listed on the Singapore Exchange in 2005, we are now listed as Olam Group Limited since March 16, 2022, supported by a diversified shareholder group with long-term investment horizon.



Note: Shareholdings are based on 3,810,928,185 issued shares (excluding treasury shares) as of March 28, 2024.

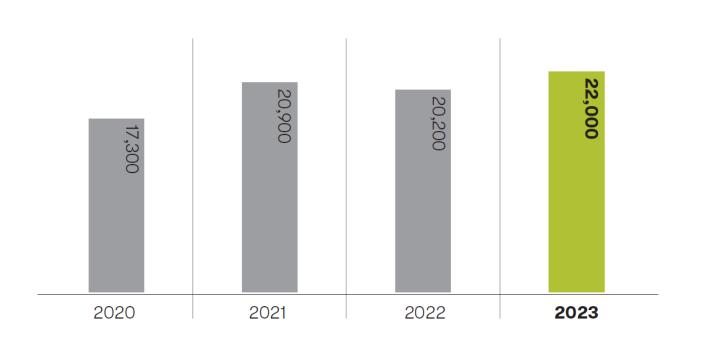
Our customers



Diversified base with long-term relationships



Strong and reputable customer base





































More than 22,000 customers worldwide, including several leading global brands

Re-organisation of Olam

Olam

In January 2020, Olam announced a transformational Re-organisation Plan to re-organise its diverse business portfolio into three distinct operating groups that are Purpose-led and future-ready in order to

maximise Olam's long-term value on a sustained basis.

Objective

To explore strategic options that would illuminate the current value in the business and develop new pathways to create further long-term value on a sustained basis

Plan

Simplify and focus our current diverse portfolio of businesses into **three coherent operating groups** that are more similar in nature, linked by an underlying logic and aligned to key consumer food and agri business trends respectively.

Each entity has developed a **compelling vision**, a distinct equity story and reliable **game** plan for profitable growth and value creation on a sustained basis



Our Re-organisation



We created 3 distinct operating groups, all purpose-led & future ready



Value-added ingredients & solutions serving high growth food & beverage categories





Differentiated global food, feed, and fibre agribusiness, focused on high growth end consumption markets



Remaining Olam Group

All other remaining businesses

Olam Global HoldCo (OGH): Continuing business, gestating businesses and deprioritised assets earmarked for exit

Nupo Ventures: Digital & sustainability start-up ventures

Mindsprint: IT & digital services business



ofi in numbers












15.6 Sillion revenue (S\$)





150+ Tier 1 & 2manufacturing facilities

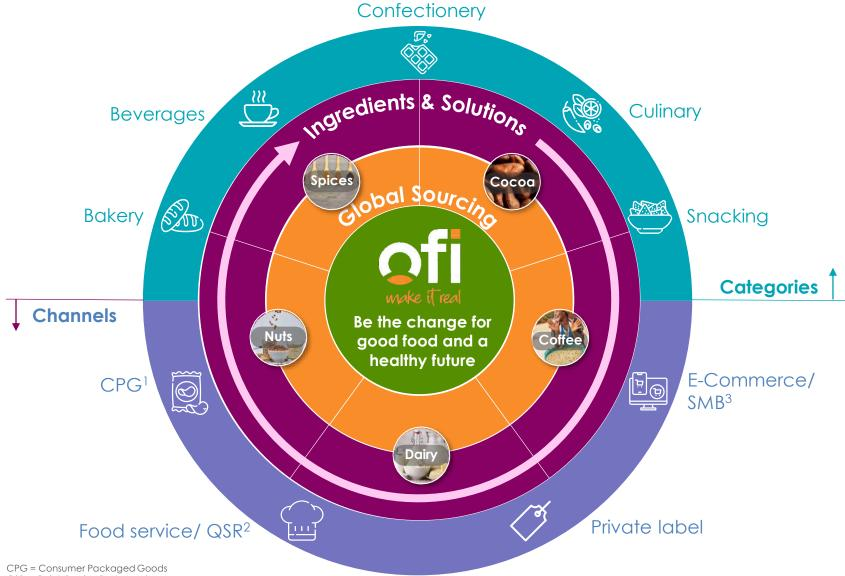


18,000+ employees ຕໍ່ຕໍ່ຕໍ່ຕໍ່ຕໍ່ຕໍ່ຕໍ່ ຕໍ່ຕໍ່ຕໍ່ຕໍ່ຕໍ່ຕໍ່ຕໍ່



Note: All financial figures and customers are for 2023.

Our strategy and business model





Diversified and complementary portfolio

Integrated platforms combining a strong **Global Sourcing network** and delivering valueadded Ingredients & **Solutions to customers**

Sharing common Customers, Categories, Channels & Capabilities

Joined by a common **Purpose with Sustainability** at the core of our business

QSR = Quick Service Restaurants

Clama Group & miteid In Presiders Presentation | April 2024

ofi: Growth framework





Organic Growth – Growing & extending the core

Extract full value from current investments

Increase share of value with targeted strategic customers

Focus on cost competitiveness

Expand innovation & sustainability solutions

Accelerated M&A opportunities in higher value products, categories, and channels...

- Channel expansion: private label, foodservice, e-commerce
- Product extensions: Eg: nut ingredients, spice blends, etc
- Category solutions: beverages, bakery & confectionery, snacks, culinary



Contribution to medium-term **Volume** growth:

Low to Mid-single digit



Contribution to medium-term **EBIT**¹ growth:

High-single digit

Inorganic Growth – Disciplined Buying



1: adjusted for one-off non-recurring items and amortisation of acquired intangibles

Olam Agri in numbers



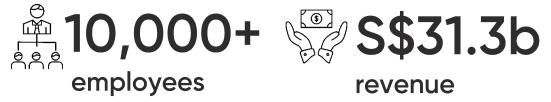
3 Segments

Food & Feed -Origination & Merchandising









Food & Feed - Processing















Note: All numbers are as of December 31, 2023.

Olam Agri key takeaways



Strategically positioned as a food security play in the growing and attractive food & agri sector supported by strong secular fundamentals

A clear focus on highgrowth emerging consumption markets 2

Participation in key parts of the global agri market and targeted sub-markets as a relatively assetlight, independent trader



More asset intensive in the processing and value-added segment with strong operating capabilities and significant further investments planned

Selective further expansion of geographical footprint in Middle East and Asia



Helmed by a highly experienced, capable and engaged management team



Market leading
sustainability track
record aligned to its
key objectives of
being climate positive,
nature positive and
livelihood positive
across its businesses

Olam Agri's strategic partnership with SALIC to catalyse future growth.

Olam Agri's differentiated model and focus on high-growth emerging markets has led to industry leading growth, capital efficiency and return profile.

Remaining Olam Group in numbers







MINDSPRINT

Volume	1,272,400 MT	Revenue	S\$1.4 B
EBIT	-S\$25.1 M	Invested Capital	S\$2.5 B
Customers	2,600+	Employees	11,000+

Note: All numbers are as of December 31, 2023.



Nupo Ventures' vision is to create new businesses that build a more sustainable future for people, communities & our planet

3

Nupo Ventures: Culmination of a 5-year journey

We began as Olam Group's corporate innovation engine, seeking disruptive ideas to "Reimagine Global Agriculture & Food Systems" through smart investing in scalable technology instead of asset-heavy models.

We looked at 6 topics – of which 3 are still ongoing ventures. These are at various stages of traction with customers and partners







2

In 2022 we set up Nupo Ventures, a venture studio, as a new entity

Powered by our legacy, collective experience & expertise and supported by our venture building process, we want to develop pioneering start-ups.

Our portfolio will be able to deliver superior financial results and sustainability impact on topics around food & agriculture and beyond

Strong underlying trends for Nupo Ventures to tap into

Sustainable Consumers



Regenerative Food Systems



Future-Ready Supply Chains Consumers are becoming increasingly interested in sustainability which is being reflected in everyday purchases and behavioral changes

As consumers are becoming more concerned about sustainability, producers are incentivised to transition to a regenerative food system

To accommodate and support the transition to regenerative food systems, supply chains need to become more future-ready

We are long-term partners for our ventures

Our structured venture building process includes thorough upfront research with unparalleled market access, to de-risk ideas

As early-stage investors, we prioritize longterm impact We assist venture leaders throughout the venture building journey, from product launch to scaling teams

5

2023 has been a year of transition for Nupo Ventures; focus has been on growth of our portfolio companies



JIVA

Jiva is building a holistic farmer services ecosystem with a mission to improve the livelihood of smallholder farming communities, at scale

- JIVA's offtake business has achieved positive unit economics having grown their revenue by ~58% focusing on corn with inroads into cassava
- Although starting from a low base, input revenues grew 222% across its retailer, microcollector and farmer network
- JIVA's network now extends to 100K farmers, 2K micro-collectors and 1K retailers. It's Indiabased farmer engagement platform has over 10M downloads till date
- In 2024 JIVA is planning on ramping up on Cassava, starting chilli as its 3rd crop for offtake as well as launching its own privatelabel input products

Terrascope

Terrascope is an e2e decarbonisation platform and it is on a mission to help companies deliver credible paths to net zero

- Terrascope experienced significant growth and now serves 25 large enterprise customers. The also entered new markets like Japan and UK.
- The platform has built substantial enhancements including introducing capabilities like Product Carbon Footprint and FLAG based emissions reporting
- Terrascope has formed a Sustainability Advisory Council comprising prominent figures in ESG & Decarbonisation. They also adopted their own pledge of net-zero by 2040.
- In 2024, the platform capabilities will continue to expand driven by customer demand while exploring a launch in the US market

Tract

TRACT™ is building a ground-breaking digital platform with a mission to enhance sustainability and transparency in the food and agriculture sector

- Tract was launched in 2023 along with JV partners ADM, Cargill and LDC
- Last year we collaborated with over 30 companies to build the first version of the product focusing on coffee and palm
- 2023 also saw the setting up of the full-time team at Tract, starting with the appointment of an independent CEO Allison Kopf who started from January 2024
- 2024 will also see the customer launch of the Tract platform along with expanding the product to other commodities and sustainability areas

MINDSPRINT

Reimagining businesses with talent, technology and insights



Strengthened value proposition

- + By identifying a unique portfolio of services and solutions, Mindsprint has strengthened its customer value proposition as a third-party solutions and services provider.
- + With a customer-obsessed approach to create world-class fit-for-purpose solutions, we have a strong pipeline in place for 2024.
- + We have strengthened our partnerships with global organizations such as SAP, AWS, ServiceNow, PlanView, Google & more.
- + We have added **new customers in H2 2023** with a focus on **supply chain, data & analytics, enterprise technology, and digital transformation.**



Focus on the fundamentals

- + Mindsprint has invested in our fundamentals to stay more customer-focused, bring in more financial discipline and enhance our talent pipeline in the past year.
- + We have introduced a stringent budgeting process to introduce P&L responsibilities aligned to goals.
- + We have solidified our brand presence by being Great Places to Work certified.
- + To enhance our employee experience, we have introduced a human capital management system (Darwinbox). To ensure learning and upskilling remains at the heart of our culture, we have established SAP GROW for professional services management and kickstarted a technical training academy focused on emerging technology.



Value leader in delivery and innovation

- + To keep our customers at the center of all that we do, we have reorganized our operating model and our delivery approach.
- + We have invested in a customer relationship management solution (Hubspot) and have established a delivery excellence function.
- + To accelerate new technology adoption such as Gen AI, Edge Computing, Blockchain, and more, we have also built razor-sharp focus in our innovation solutions, laying strong foundations for future scale up and customer centricity.

MINDSPRINT

Customers & Solutions

























Technology Solutions:

- Advanced Data and Analytics
- Digital Transformation
- SAP & Enterprise solutions
- Cloud and infrastructure Services
- Cybersecurity assessment and implementation
- Business process services

Industry Solutions:

- Supply Chain
- Logistics
- Trade & Risk Management
- Sustainability
- Resource and Sales management
- Farmer engagement

Re-organisation update



1

The Olam Agri IPO will not take place in H1 2024 as the regulatory framework is still being finalised in the Kingdom of Saudi Arabia to enable the listing of foreign companies and the issuance of Saudi Depositary Receipts on the Saudi Exchange.

2

The Group remains committed to list **ofi** and Olam Agri and will retain flexibility on the listing sequence, as well as exploring other strategic options to unlock value.

3

The Group will consider both internal and external factors, such as business performance of all three operating groups, prevailing capital markets conditions and global macroeconomic developments as well as receiving all necessary regulatory approvals.

¹Any listing and demerger, including the timing, venues and other terms thereof, are subject to inter alia prevailing market conditions, all requisite approvals and clearances from regulatory authorities, and relevant approvals of shareholders. It is also subject to final decision by Olam Group board. Shareholders should note that there is no certainty or assurance that the listing and demerger of **ofi** and Olam Agri will take place.

Reporting segments and key performance metrics **Olam**



Operating group	Businesses	Reporting segments	Key performance metrics
Qf make it real	Cocoa, Coffee, Dairy, Nuts, Spices	Global Sourcing Ingredients & Solutions	Segment-level Volume, Revenue, EBIT, Adjusted EBIT, EBIT per MT, Invested Capital (IC), EBIT/IC
Olam Agri	Grains & Oilseeds, Freight, Integrated Feed & Protein, Edible Oils, Rice, Specialty Grains & Seeds, Sugar, Cotton, Wood Products, Rubber, Risk Management Solutions	 Food & Feed - Origination & Merchandising Food & Feed - Processing & Value-added Fibre, Agri-industrials & Ag Services 	Segment-level Volume, Revenue, EBIT, EBIT per MT, Invested Capital (IC), EBIT/IC
Remaining Olam Group	Nupo Ventures, Mindsprint and Olam Global Holdco	 De-prioritised/Exiting Assets Continuing/Gestating Businesses Incubating Businesses 	Segment-level Revenue, EBIT, Invested Capital (IC), EBIT/IC
Olam			Volume, Revenue, EBITDA, EBIT, Invested Capital (IC), EBIT/IC, ROIC, ROE, FCF from Operations

Group 2023 results: At a glance



Volume & Revenue	44.1 M MT +2.9%	S\$48.3 B -12.1%	Operational PATMI ¹	S\$458.1 M -41.4%
EBIT¹ & EBIT¹/IC	S\$1.8 B +10.1%	From 8.4% to 9.1%	Free Cash Flow to Equity	-S\$914.8 M -S\$2.9 B
PATMI	S\$278.7 M -55.7%		Gearing	From 1.47x to 1.73x

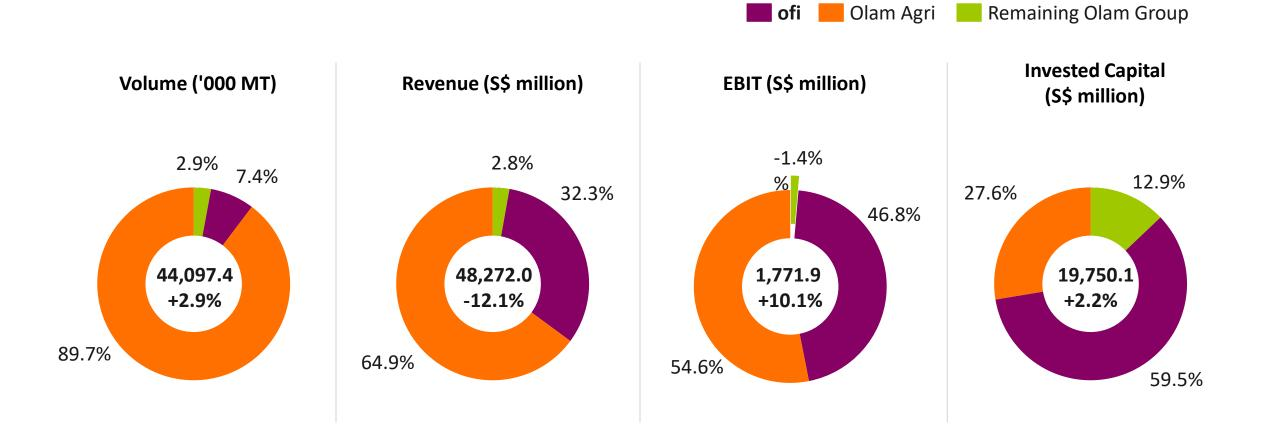
Note: All results are compared against 2022

¹EBIT and Operational PATMI exclude exceptional items.

Group 2023 results

Consolidated results by operating group





P&L statement



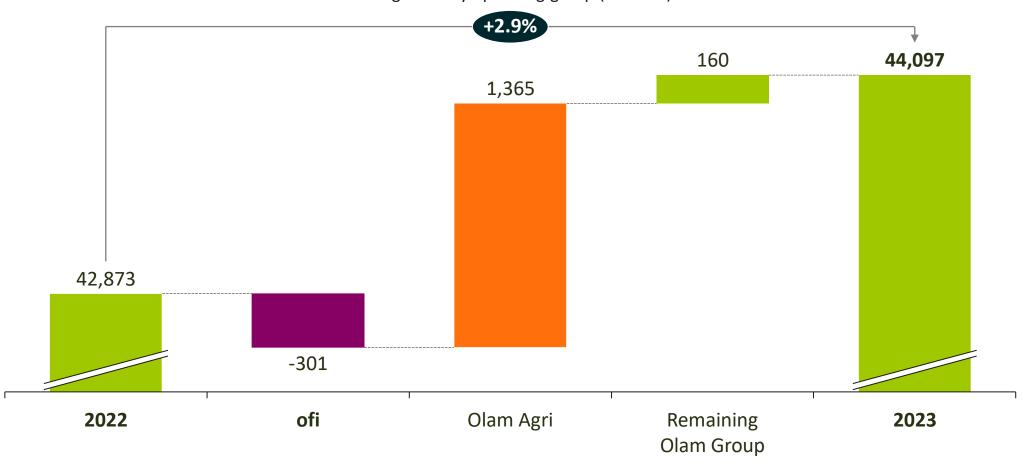
S\$ million	2023	2022	% Change	H2 2023	H2 2022	% Change
Volume ('000 MT)	44,097.4	42,873.3	2.9	22,779.7	20,383.3	11.8
Revenue	48,272.0	54,901.0	(12.1)	23,586.9	26,454.1	(10.8)
EBITDA^	2,492.8	2,317.7	7.6	1,316.5	1,160.9	13.4
EBIT^	1,771.9	1,608.7	10.1	952.3	798.2	19.3
Adjusted EBIT^	1,825.5	1,658.8	10.0	979.3	824.6	18.8
PAT	351.0	551.6	(36.4)	234.3	157.1	49.1
PATMI	278.7	629.1	(55.7)	230.8	199.9	15.5
Operational PATMI^	458.1	781.5	(41.4)	274.1	302.9	(9.5)

[^] Exclude exceptional items

Sales volume up 2.9%, or 1.2 million MT higher at 44.1 million MT

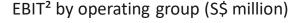


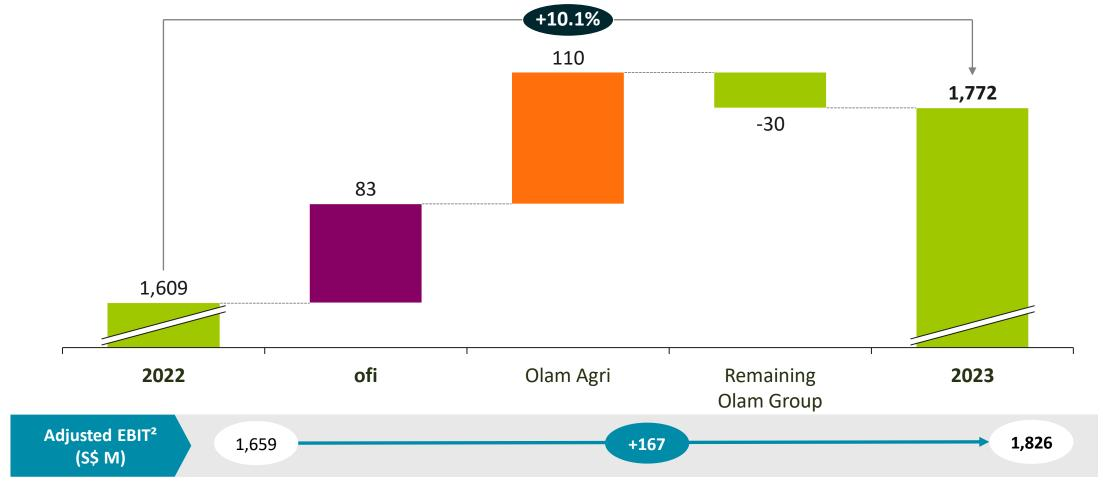
Volume growth by operating group ('000 MT)



Improved operational performance with EBIT² growing 10.1%





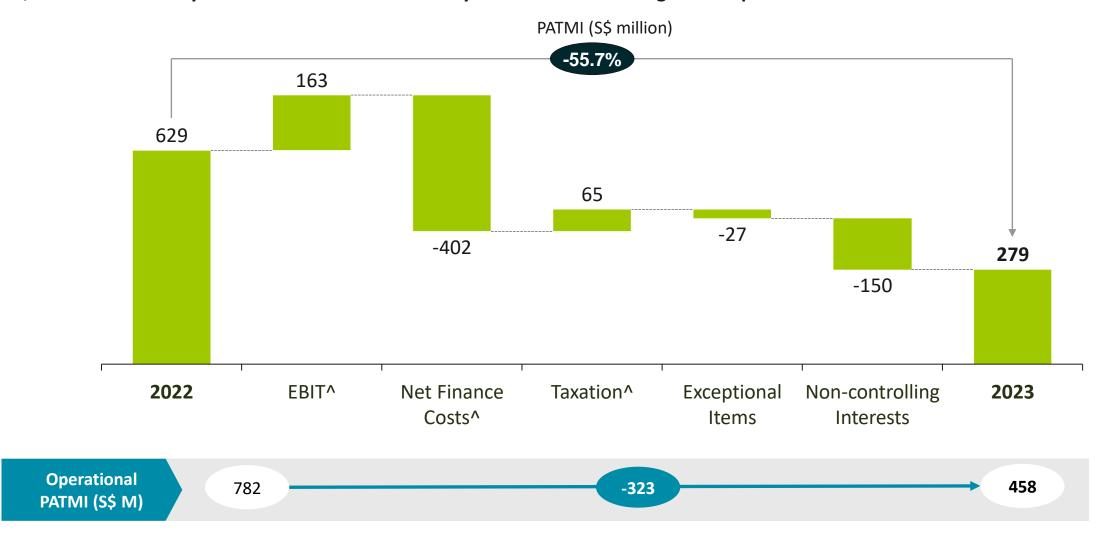


 $^{^{\}rm 2}$ EBIT and Adjusted EBIT exclude exceptional items.

Operational PATMI at \$\$458.1 million



Reported PATMI declined 55.7% to \$\$278.7 million as EBIT growth was offset by a full year impact of higher interest costs, increased minority interests from sale of minority stake in Olam and higher exceptional losses



Balance sheet



Uses of
Capital

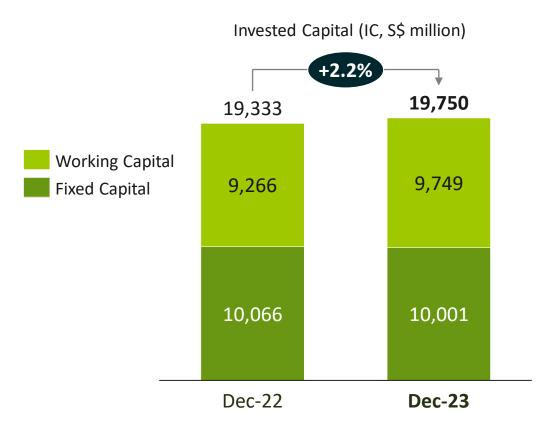
S\$ million	Dec-2023	Dec-2022	Change
Fixed Capital	9,454.8	9,459.3	(4.5)
Right-of-use assets	791.0	846.3	(55.3)
Working Capital	9,580.5	8,538.9	1,041.6
Cash	3,581.6	4,805.6	(1,224.0)
Others	554.5	578.5	(24.0)
Total	23,962.4	24,228.6	(266.2)

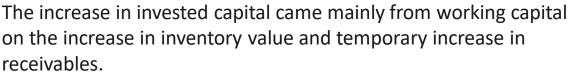
Sources of Capital

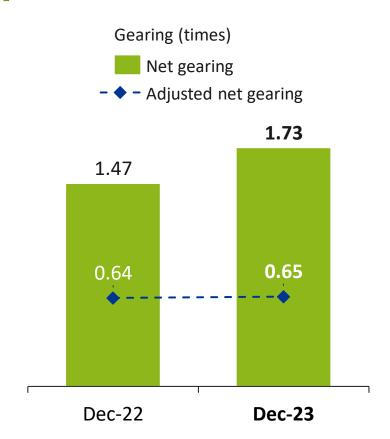
Equity & Reserves	7,366.0	7,700.0	(334.0)
Non-controlling interests	341.1	423.6	(82.5)
Short-term debt	6,419.4	5,052.0	1,367.4
Long-term debt	8,893.3	10,066.8	(1,173.5)
Short-term lease liabilities	131.0	140.8	(9.8)
Long-term lease liabilities	850.1	886.3	(36.2)
Fair value reserve	(38.5)	(40.9)	2.4
Total	23,962.4	24,228.6	(266.2)

Marginal increase in invested capital³









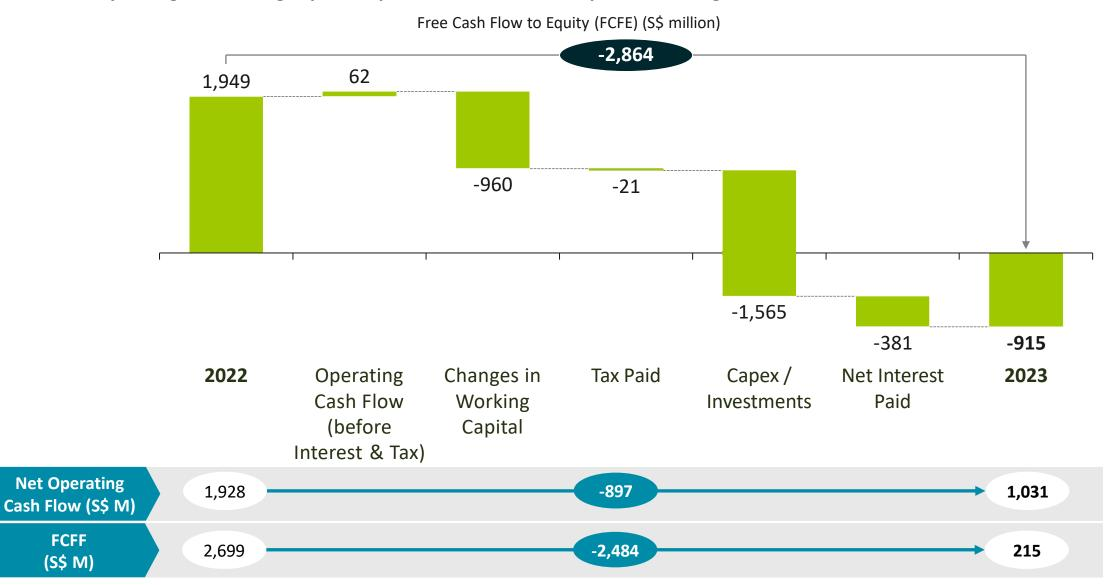
Net gearing increased on higher net debt and reduced equity; equity came down due to foreign currency translation loss from the devaluation of the US dollar, Nigerian Naira and Russian Ruble against the reporting currency, as well as dividend payments.

³Invested Capital excludes Gabon Fertiliser Project (31-Dec-2023: \$\$244.8 million; 31-Dec-2022: \$\$239.5 million)

Free cash flow



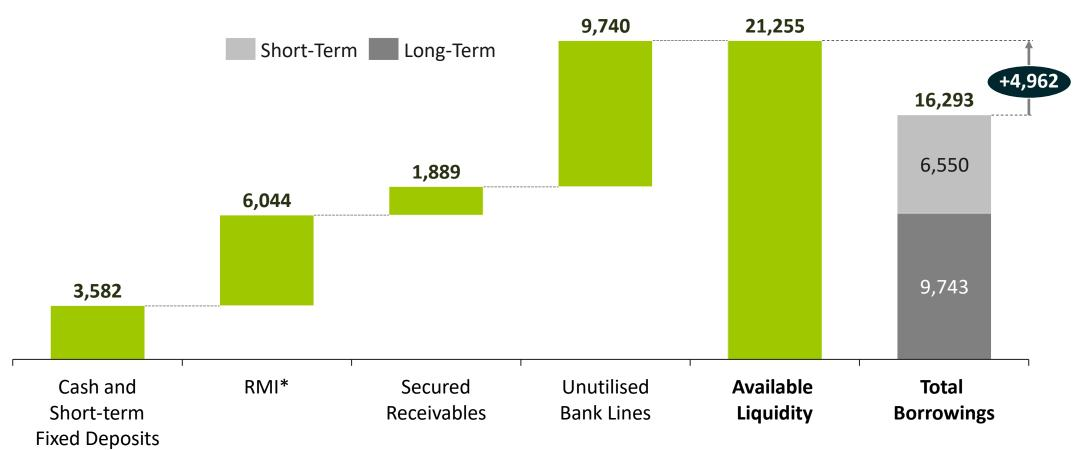
Increase in net Capex, higher working capital requirements and interest paid led to negative FCFE



Strong liquidity position with diversified pools of capital



Total borrowings and available liquidity (\$\$ million) as at December 31, 2023



^{*} RMI: Readily marketable inventories that are liquid, hedged and/or sold forward

ofi 2023 results



S\$ Million EBIT +0.5% +11.1% 829 821 747 36% 50% 45% 64% 50% 55% 2021 2022 2023 Restated EBIT/MT (S\$) 253 223 208 +1.5% +10.9%

• EBIT was up11.1% to \$\$829.3 million on the back of a strong performance from Ingredients & Solutions, an endorsement of its value-added growth strategy.

789

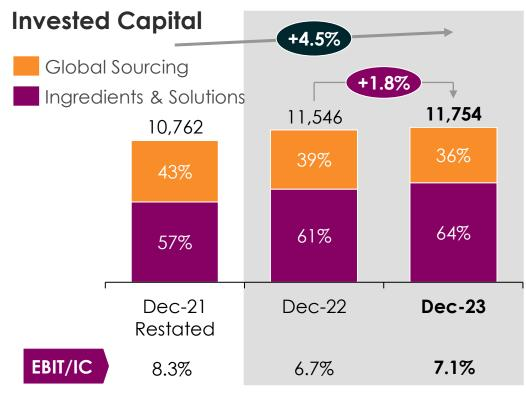
- Ingredients & Solutions successfully passed through cost inflation in input raw material and other costs, while also leveraging its recent investments. This was partially offset by a reduced contribution from Global Sourcing
- Adjusted EBIT grew by 10.9% to \$\$874.2 million.

849

Adjusted EBIT

(\$\$)

S\$ Million



 Invested Capital was largely flat at \$\$11.8 billion, with increase in fixed and working capital deployed in Ingredients & Solutions as new facilities came onstream. This was largely offset by reduced capital in Global Sourcing segment from a combination of lower volumes and tight controls on operational cycle time.

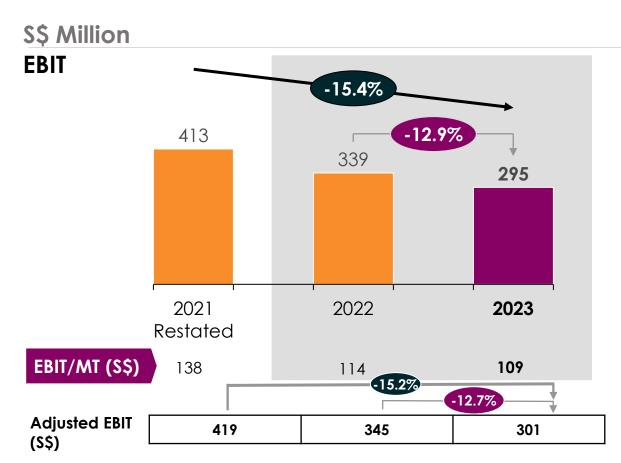
Olam Group Limited Investor Presentation | April 2024

874

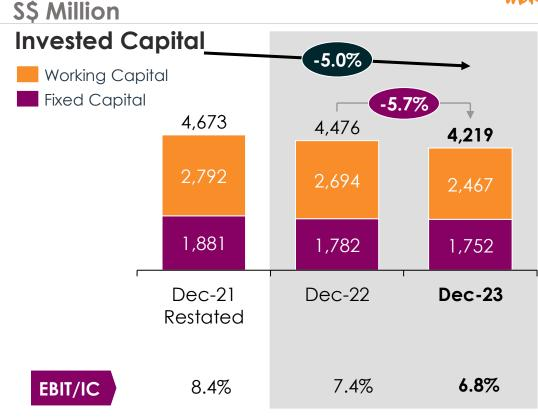
ofi: Global Sourcing



33



- Segment EBIT decreased 12.9% year-on-year to \$\$295.2 million as the business backed selective opportunities to maximise earnings and returns.
- While the Coffee and Cocoa businesses did well to navigate the market volatility, the US peanuts business faced operational challenges and the dairy supply chain business was impacted by China's muted re-opening.
- Adjusted EBIT in Global Sourcing decreased 12.7% year-on-year to \$\$301.1 million.

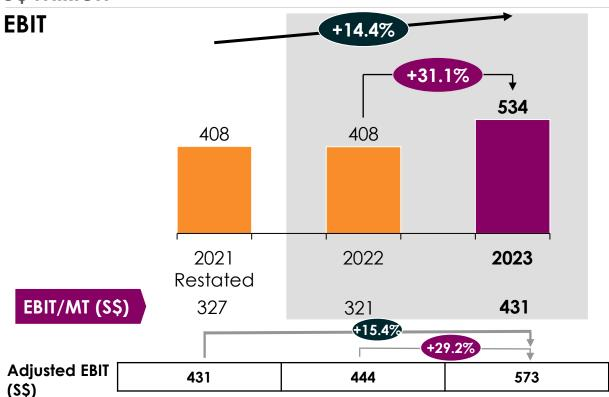


 Invested capital decreased year-on-year by 5.7% to \$\$4.2 billion, from a combination of lower volumes and tight controls on operational cycle time.

ofi: Ingredients & Solutions

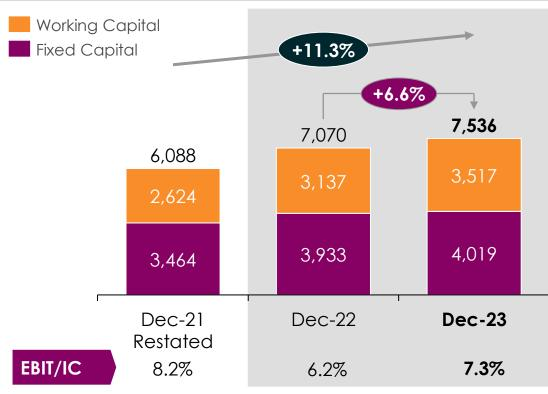


S\$ Million



- Segment EBIT increased by 31.1% year-on-year to \$\$534.1 million, driven by strong EBIT per tonne improvement.
- This reflects successful pass through of input and other cost inflation as well as successful commissioning and execution of recent investments. Cocoa and coffee were the primary drivers of I&S EBIT growth, while industrial Spices in US was impacted by consumer de-stocking, though this was largely offset by improved performance from private label (Olde Thompson).

Invested Capital



 Invested capital increased year-on-year by 6.6% to \$\$7.5 billion, driven by increased fixed and working capital deployed as new facilities came onstream.

• Adjusted EBIT grew 29.2% to \$\$573.1 million.

Olam Agri 2023 results



S\$ Million **EBIT**

Food & Feed - Origination & Merchandising Food & Feed - Processing & Value-added Fibre, Agri-industrials & Ag Services

5,458

25%

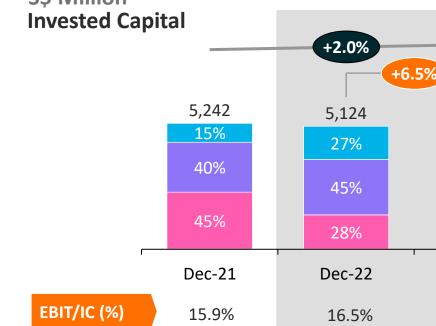
40%

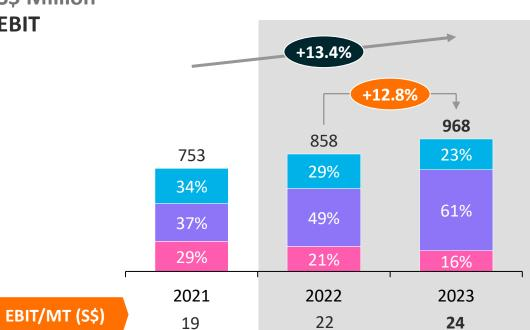
35%

Dec-23

18.3%







EBIT grew by 12.8% to \$\$967.7 million in 2023, reflecting the impact of reduced costs of sales on Olam Agri as commodity prices and input prices fell.

Contribution from Food & Feed – Processing & Value-Added segment expanded by a robust 39.8%, compensating for the lower contribution from the Fibre, Agri-Industrials & Ag Services (-16.8%) and Food & Feed – Origination & Merchandising segments (-10.9%).

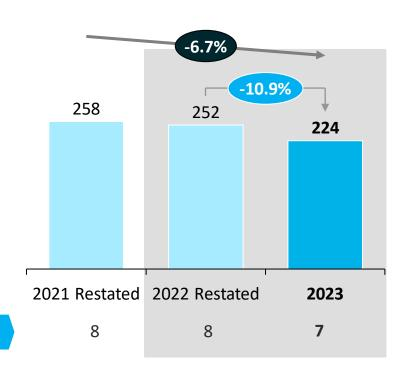
IC grew by 6.5% or \$\$334.1 million in 2023, primarily on the increase in invested capital from the Fibre, Agri-Industrials & Ag Services segment.

Olam Agri: Food & Feed - Origination & Merchandising 🍪 Olam Agri

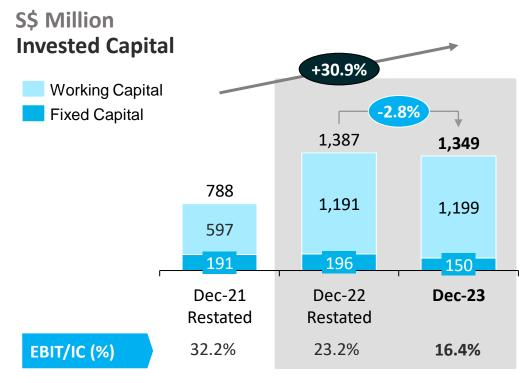




EBIT/MT (S\$)



- EBIT declined 10.9% to \$\$224.4 million on account of reduced contribution from Edible Oils and Freight, when compared against their strong performance in 2022.
- Contribution from Edible Oils were affected by the significant drop in palm oil prices from the peak in 2022; sharp turn in freight market conditions and the Red Sea crisis led to a weaker showing in our freight business.
- Strong EBIT growth in Grains & Oilseeds and Rice partly compensated for the lower Edible Oils and Freight results.



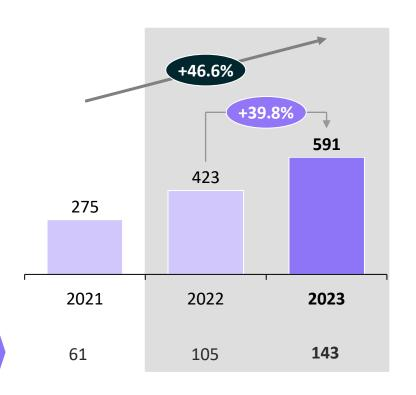
Invested capital eased slightly from a year ago to \$\$1.3 billion on reduced fixed capital which came down due to the depreciation impact on the leased freight vessels.

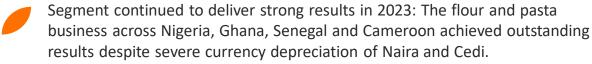
Olam Agri: Food & Feed – Processing & Value-added 💝





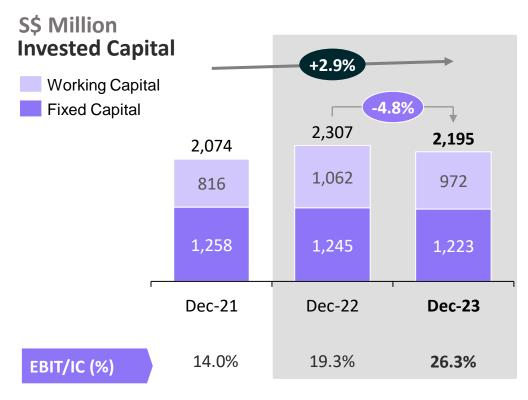
EBIT/MT (S\$)





Integrated Feed & Protein reported a stronger performance in 2023 after its expansion of fish feed production capacity in H2 2022; poultry feed results improved considerably compared with 2022 which was adversely impacted by avian influenza.

Rice, Specialty Grains & Seeds business also posted good growth in 2023.

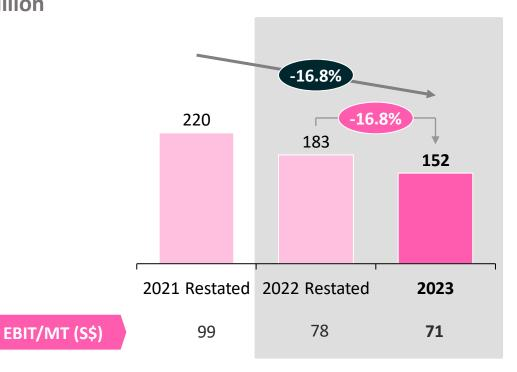


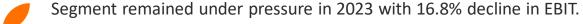
IC came down by 4.8% to S\$2.2 billion mainly from reduced working capital utilisation due to lower input prices, particularly for wheat milling.

Olam Agri: Fibre, Agri-industrials & Ag Services



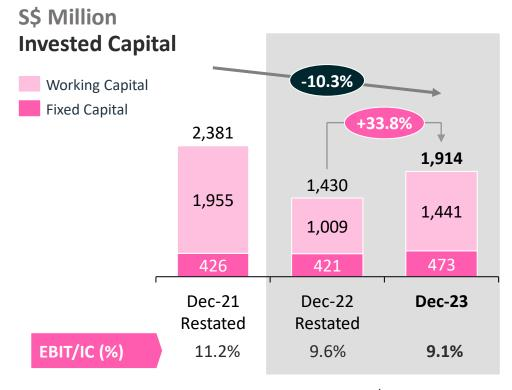
S\$ Million EBIT





Average cotton price in 2023 was significantly lower and range-bound compared with 2022, leading to bearish trading conditions throughout 2023. Demand for cotton was also adversely affected in several parts of Asia – Bangladesh, Pakistan, China – and Turkey, while integrated ginning was impacted by lower production in West Africa.

Rubber had stronger EBIT and fee-based Risk Management Solutions performed better in 2023 while Wood Products was marginally weaker as demand pulled back in H2 2023.

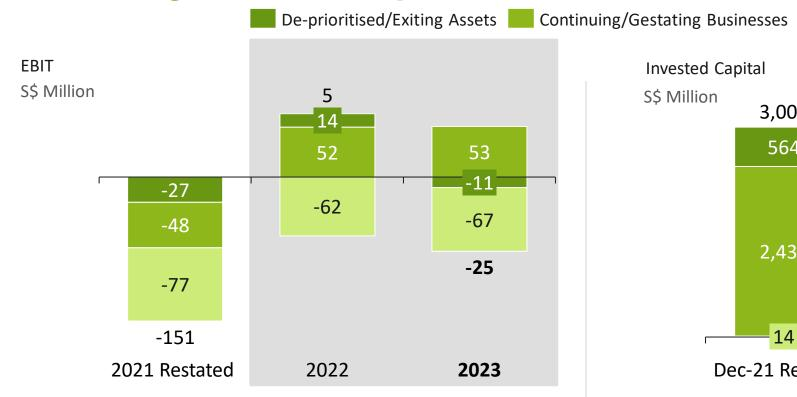


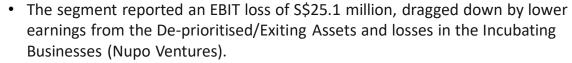
- Invested capital increased by 33.8% or S\$483.8 million partly from higher working capital in Cotton and Rubber.
- Fixed capital grew on account of new investments in integrated ginning in Tchad and Cote d'Ivoire as well as additional investments in saw milling and rubber processing.
- The transfer of sugar milling assets in India into this segment also contributed to the increase in invested capital.

38

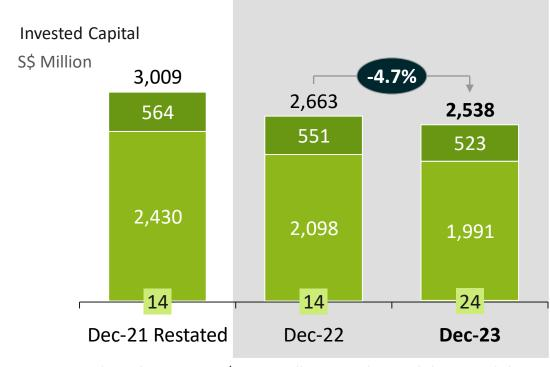
Remaining Olam Group







- Olam Rubber Gabon underperformed on lower rubber prices and increase in overheads; contribution from the sugar mill in India decreased following the transfer of the assets into Olam Agri.
- Continuing/Gestating Businesses maintained its performance as the reduction in earnings from Rusmolco, Packaged Foods and ARISE P&L was made up by improved earnings from Olam Palm Gabon and Mindsprint.



Incubating Businesses

- IC came down by 4.7% or S\$124.9 million. Fixed capital decreased due to the impact of the currency devaluation on Packaged Foods and Rusmolco.
- The transfer of sugar milling assets in India to Olam Agri also reduced working and fixed capital deployed.

Business outlook and prospects





Global macro risks and market volatilities are expected to heighten and shipments disruptions to continue as geopolitical events unfold.

Notwithstanding this challenging backdrop, the Group expects the food and agriculture industry to remain resilient.

2

ofi continues to execute its strategy by investing for the future with new manufacturing assets and enhanced capabilities in sustainability, digital, innovation and other customer facing areas. While overall end-consumer demand is uncertain across some categories, ofi is well-positioned to service its customer needs, with strong and expanding solutions capabilities combined with surety of supply, traceability and sustainability impacts.

ofi's guidance remains unchanged at low to mid-single digit total volume growth and high singledigit adjusted total EBIT growth over the medium-term. 3

Olam Agri continues to execute its strategy of scaling up its global origination and trading operations while investing in value-added destination processing across Africa and Asia to execute on its differentiated strategy to deliver profitable growth and superior returns. The Strategic Supply and Cooperation agreement with SALIC is also expected to catalyse its growth in the Gulf region.

As part of a strategic portfolio realignment, Olam Agri has taken the decision to close the Fund Management business of its subsidiary Olam Fund Management.



In light of the challenges faced by our start-up B2C purpose brand business "Re-" in meeting the Group's expectations, the Group has decided to close the business.

The closures are not expected to have a material financial impact on the Group.

Governance

Board of directors





Lim Ah Doo Chairman and Non-Executive and Independent Director



Sunny Verghese
Executive Director, Co-Founder
and Group CEO



Nihal Vijaya Devadas Kaviratne, CBE Independent Non-Executive Director



Yap Chee Keong
Independent Non-Executive
Director



Marie Elaine Teo
Independent Non-Executive
Director



Dr Joerg Wolle
Independent Non-Executive
Director



Dr Ajai Puri Independent Non-Executive Director



Nagi Hamiyeh

Non-Executive Director



Shuji Kobayashi Non-Executive Director



Yuji Tsushima Non-Executive Director

Governance



Board and three rationalised board committees post restructuring, carve-out and separation of operating groups oversee risk management

Audit & Risk Committee

- Trading Risks: Price, Basis, Structure, Arbitrage, Liquidity
- Operational Risks: Credit, Counterparty, Stock, Quality, Fraud, Systems and Controls, Failure
- Currency Risks: Transactional and translational
- Political & Sovereign Risks: Duty, Tariff and Export/Import Ban, Asset Nationalisation, Selective Discrimination, Forced Abandonment, Terrorism/Kidnapping
- Regulatory & Compliance Risks: Market compliance, bribery/corruption, transfer pricing, taxation and other regulatory risks
- Natural Perils Risks
- Cybersecurity & IT Risks

Sustainability Committee

- Agricultural Risks: Weather, Pests and Diseases, Agronomy/GAP (Good Agricultural Practices)
- Reputational Risks: Social Risks Economic Opportunity, Safe and Decent
 Work, Safety and Health, Food Safety and
 Product, Recall; Environmental Risks Climate Action, Healthy Ecosystems,
 Water, Soil Health, Waste

Nomination & Remuneration Committee

Key Persons Risks

Board oversees risks around capital and investments – capital structure, financing, project execution, asset utilisation, activist investors and short-seller attacks

All strategic risks are overseen by the offices of the Group CEO and the Executive Committees

Governance



Olam Nigeria and its subsidiaries

- As announced on February 19, 2024, an independent internal investigation launched by the Olam Group Board and its Audit & Risk Committee comprising external counsels and independent external accountants has concluded. The investigation team found no evidence supporting any of the specific allegations reported.
- Olam Nigeria has cooperated fully with the Nigerian authorities and assisted in their enquiry. No charges have been brought against Olam Nigeria or any of its officers by the Nigerian authorities.
- In the meanwhile, all our businesses in Nigeria have been operating normally and we look forward to continue investing and growing in the country.

Governance: Living our Purpose



Sustainability framework

Focus Areas

People and Culture

The talent, skills and inspiration of our workforce, and our responsibility to provide a safe and healthy workplace where employees' rights are respected.

Social

The relationships we forge and nurture with suppliers and the communities where we operate for long-term success.

Environment

The land, water, biodiversity and other ecosystem services required for food, feed and fibre crops to grow.

Food Loss, Waste & Packaging

Includes reducing post-harvest losses, packaging and crop insurance.



Focus

Areas



Nutrition & Health

water and sanitation.

Education & Skills





12 CONSECUTION ASSESSMENT ASSESSM

-W•

Diversitu & Inclusion

Includes inside our company and in our farming communities.









Healthy Ecosystems Includes deforestation and protecting









Includes learning and development and engagement of our employees.

Includes food security, and access to clean







Includes in our own operations and by our farming communities.







5 RRES. 10 RRES.

Climate Action

Includes decarbonisation.





Safe & Decent Work

The talent, skills and inspiration of our workforce. and our responsibility to provide a safe and healthy workplace where employees' rights are respected.







•

Includes precision and regenerative agriculture.



Healthy Soils



Economic Opportunity

Includes Living Wage, Living Income, improving farm production and access to markets.





Includes traceability, transparency and supplier engagement in our direct supply chains.

Focus





Purpose Outcome



Prosperous Farmers and Food Systems



Thriving Communities



Re-generation of the Living World

Recognitions



- Featured in 2023, 2022 and 2021 Fortune Global 500
- Top Employer in 14 countries by Top Employers Institute, Great Places to Work and Kincentric
- Reuters Responsible Business Awards 2023 for ofi and Olam Agri
- ofi listed on Sustainalytics' 2024 Top-Rated ESG Companies List
- Top score in Oxfam Agribusiness Scorecard 2022
- IR Magazine Southeast Asia Awards 2020 and 2019: Best Annual Report (Mid-cap)
- The Asset Triple A Country Awards 2020: Best Issuer for Sustainable Finance and Best Sustainability-linked Loan
- Singapore Corporate Awards 2019, Best Annual Report (Silver)
- Top 30 ASEAN public listed companies in corporate governance practices 2019

